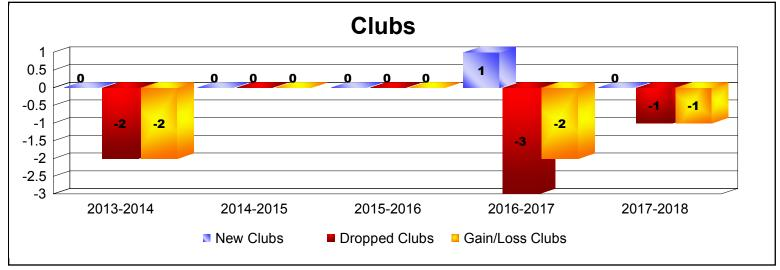
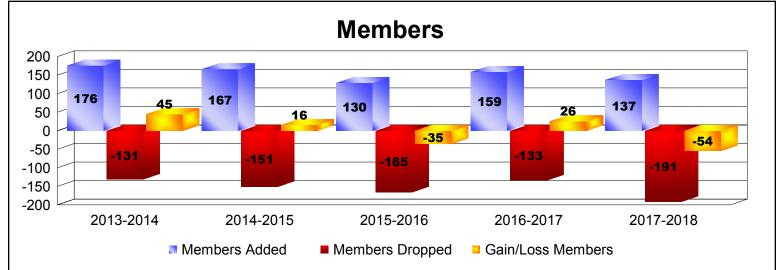
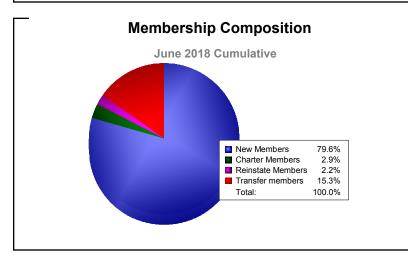
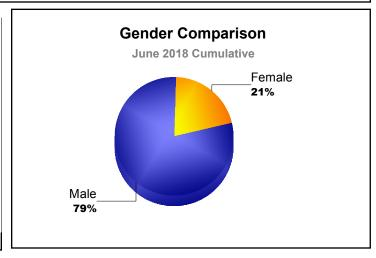
District A 1 As of June 2018 Cumulative

Year	New Clubs	Dropped Clubs	Gain/ Loss Clubs	New Members	Charter Members	Reinstate Members	Transfer Members	Total Member Added	Total Members Dropped	Gain/ Loss Members
2013-2014	0	-2	-2	158	0	1	17	176	-131	45
2014-2015	0	0	0	115	0	41	11	167	-151	16
2015-2016	0	0	0	112	2	4	12	130	-165	-35
2016-2017	1	-3	-2	123	22	7	7	159	-133	26
2017-2018	0	-1	-1	109	4	3	21	137	-191	-54
Average	0	-1	-1	123	6	11	14	154	-154	0









MBR0065 Page 1 of 1 8/27/2018 9:27:36AM